M57184N-715A

UNINSULATED DC-DC CONVERTER

DESCRIPTION

The M57184N-715A is an un-insulated type DC-DC converter designed for direct input of rectified voltage from 200V AC.

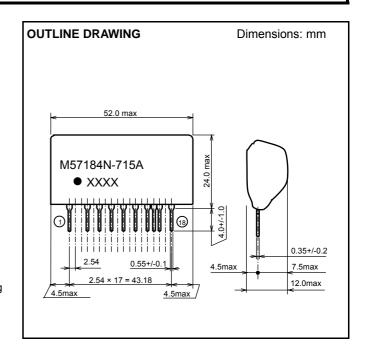
This hybrid IC provides +15V, 350mA and +5V, 200mA with fewer external components such as electrolytic capacitors and choke coils only.

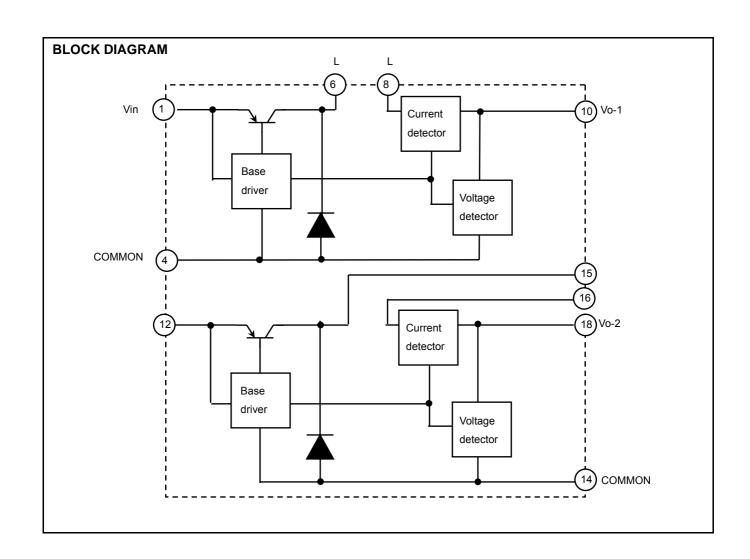
FEATURES

•Input voltage rage ····· DC 220V ~ 360V •Output specifications ···· 15V, 350mA 5V, 200mA

APPLICATIONS

Best suited to power supply for home appliances such as washing machines.





MAXIMUM RATINGS (unless otherwise noted, Ta=25°C)

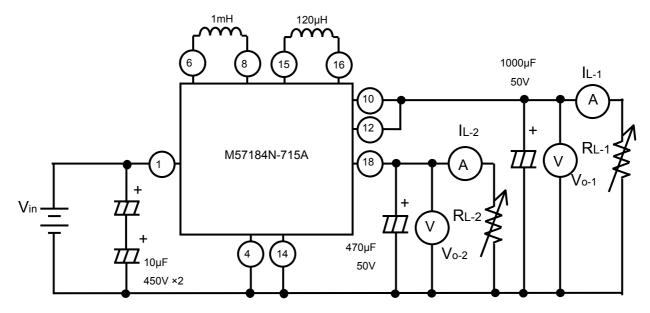
Symbol	Parameter	Conditions	Conditions Ratings	
Vin	Input voltage	 600		V
IL-1	Load current-1		350	mA
IL-2	Load current-2		200	mA
Topr	Operating temperature	No condensation allowable	ble -20 ~ +70	
Tstg	Storage temperature	No condensation allowable -25 ~ +85		°C

ELECTRICAL CHARACTERISTICS (Unless otherwise noted, Ta=25°C, V_{in}=280V)

Symbol	Parameter	Conditions	Limits			Unit
		Conditions	Min	Тур	Max	Unit
V _{in}	Input voltage	Recommended range	220	280	360	V
V _{O-1}	Output voltage – 1	Pin 10 voltage: I _{L-1} = 350mA	14.1	15.0	15.9	٧
V _{O-2}	Output voltage – 2	Pin 18 voltage: I _{L-2} = 200mA	4.7	5.0	5.3	٧
Reg _{-l1}	Input regulation – 1	Pin 10 voltage: I _{L-1} = 350mA, V _{in} = 220 ~ 360V	_	60	160	mV
Reg _{-l2}	Input regulation – 2	Pin 18 voltage: I _{L-2} = 200mA, V _{in} = 220 ~ 360V	_	60	160	mV
Reg _{-L1}	Load regulation – 1	Pin 10 voltage: I _{L-1} = 0 ~ 350mA	_	80	200	mV
Reg _{-L2}	Load regulation – 2	Pin 18 voltage: I _{L-2} = 0 ~ 200mA	_	80	200	mV
η	Efficiency	I _{L-1} = 350mA, I _{L-2} = 200mA	65	72	_	%
V _{P-P}	Ripple voltage	I _{L-1} = 350mA, I _{L-2} = 200mA (*1)	_	80	200	mVp-p

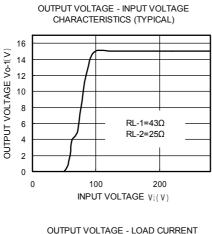
^(*1) Spike noise is not included in output ripple voltage.

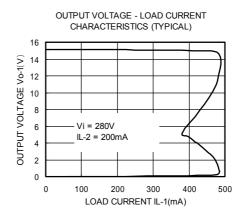
MEASUREMENT CIRCUIT

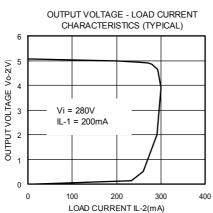


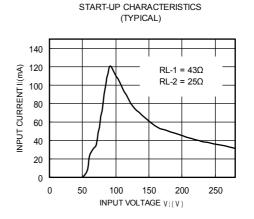
- (*) Please use power inductors with good performance of DC superimposition. (We used C13 -FR -102, C8- FR -121: made in MITSUMI ELECTRIC CO., LTD.)
- (**) Please use electrolytic capacitor of output side with high frequency and low impedance.

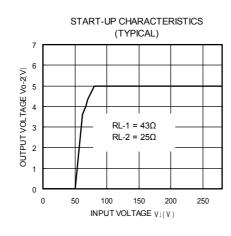
TYPICAL CHARACTERISTICS

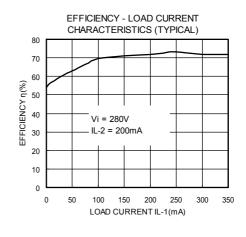


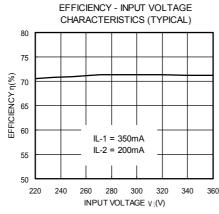


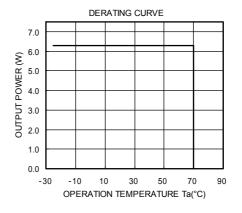












FOR SAFETY USING

Great detail and careful attention are given to the production activity of Hics, such as the development, the quality of production, and in it's reliability. However the reliability of Hics depends not only on their own factors but also in their condition of usage. When handling Hics, please note the following cautions.

CAUTIONS			
Packing	The materials used in packing Hics can only withstand normal external conditions. When exposed to outside shocks, rain and certain environmental contaminators, the packing materials will deteriorates. Please take care in handling.		
Carrying	 Don't stack boxes too high. Avoid placing heavy materials on boxes. Boxes must be positioned correctly during transportation to avoid breakage. Don't throw or drop boxes. Keep boxes dry. Avoid rain or snow. Minimal vibration and shock during transportation is desirable. 		
Storage	 When storing Hics, please observe the following notices or possible deterioration of their electrical characteristics, risk of solderability, and external damage may occur. 1) Devices must be stored where fluctuation of temperature and humidity is minimal, and must not be exposed to direct sunlight. Store at the normal temperature of 5 to 30 degrees Celsius with humidity at 40 to 60%. 2) Avoid locations where corrosive gasses are generated or where much dust accumulates. 3) Storage cases must be static proof. 4) Avoid putting weight on boxes. 		
Extended storage	When extended storage is necessary, Hics must be kept non-processed. When using Hics which have been stored for more than one year or under severe conditions, be sure to check that the exterior is free from flaw and other damages.		
Maximum ratings	To prevent any electrical damages, use Hics within the maximum ratings. The temperaqture, current, voltage, etc. must not exceed these conditions.		
Polarity	To protect Hics from destruction and deterioration due to wrong insertion, make sure of polarity in inserting leads into the board holes, conforming to the external view for the terminal arrangement.		



Marketing division, Marketing plannning department 6-41 Tsukuba, Isahaya, Nagasaki, 854-0065 Japan

Keep safety first in your circuit designs!

- ISAHAYA Electronics Corporation puts the maximum effort into making semiconductor products better and more reliable, but there is always the possibility that trouble may occur with them. Trouble with semiconductors may lead to personal injury, fire or property damage. Remember to give due consideration to safety when making your circuit designs, with appropriate measures such as (1)placement of substitutive, auxiliary circuits, (2)use of non-flammable material or (3)prevention against any malfunction or mishap.
- Notes regarding these materials
 - These materials are intended as a reference to assist our customers in the selection of the ISAHAYA products best suited
 to the customer's application; they don't convey any license under any intellectual property rights, or any other rights,
 belonging ISAHAYA or a third party.
 - ISAHAYA Electronics Corporation assumes no responsibility for any damage, or infringement of any third party's rights, originating in the use of any product data, diagrams, charts or circuit application examples contained in these materials.
 All information contained in these materials, including product data, diagrams and charts, represent information on products
 - All information contained in these materials, including product data, diagrams and charts, represent information on products
 at the time of publication of these materials, and are subject to change by ISAHAYA Electronics Coporation without notice
 due to product improvements or other reasons. It is therefore recommended that customers contact ISAHAYA Electronics
 Corporation or an authorized ISAHAYA products distributor for the latest product infomation before purchasing product listed
 herein
 - ISAHAYA Electronics Corporation products are not designed or manufactured for use in a device or system that is used
 under circumstances in which human life is potentially at stake. Please contact ISAHAYA electronics corporation or an
 authorized ISAHAYA products distributor when considering the use of a product contained herein for any specific purposes,
 such as apparatus or systems for transportation, vehicular, medical, aerospace, nuclear, or undersea repeater use.
 - The prior written approval of ISAHAYA Electronics Corporation is necessary to reprint or reproduce in whole or in part these materials.
 - If these products or technologies are subject to the Japanese export control restrictions, they must be exported under a
 lisence from the Japanese government and cannot be imported into a country other than the approved destination.
 Any diversion or reexport contrary to the export control laws and regulations of Japan and/or the country of destination is
 prohibited.
 - Please contact ISAHAYA Electronics Corporation or an authorized ISAHAYA products distributor for further details on these materials or the products contained therein.